

PVTVM's Proximity Probe Selection Guide

Part Number (Initial Prefix)	TM0105	TM0180	TM0110	TM0120
Probe Tip Size	5mm	8mm	11mm	25mm
Probe Model Type	Standard, 7200 compatible 3300XL compatible	Standard, 7200 compatible 3300XL compatible	Standard, 7200 compatible	Standard
Linear Range	80 mil, 2mm	80 mil, 2mm	160 mil, 4mm	470 mil, 12mm
Probe Lengths	0.5m or 1.0 m	0.5m or 1.0 m	0.5m or 1.0 m	
Extension Cable Lengths	4.0m, 4.5m, 8.0m or 8.5 m	4.0m, 4.5m, 8.0m or 8.5 m	4.0m, 4.5m, 8.0m or 8.5 m	
Integral Probe Extension Cable (Option)	5.0 m or 9.0m	5.0m or 9.0m	5.0m or 9.0m	Customer Specifies
Available with Armored Cable	•	•	•	•
Probe Driver	Required	Required	Required	Required
Hazardous Rating	•	•	•	



11mm Proximity Probe TM0110 System

Linear range

The 11mm probe has up to 4mm (160mil) linear range. The TM0110 probe is recommended when a longer linear range is required. The TM0110 proximity probe system is designed to meet API 670 industrial standard. The system consists of a probe, extension cable and driver. In most cases, PVTVM's transmitters (DTM and TR series) and dual monitors (DM series) directly interface with a probe and extension cable, eliminating the need of a driver.

Components of TM0110 system

Proximity Probe – TM0110

The TM0110 probe is an 11mm probe designed for harsh environments. The rugged cable jacket helps prevent the probe cable from breaking and tearing, as well as, being highly resistive to corrosive environments. The TM0110 proximity probe and extension cable are equipped with a standard protective rubber boot, which covers the connectors and prevents oil and dirt penetration.

The standard cable lengths for the TM0110 are 0.5m and 1.0m. Additional lengths of 5.0m and 9.0m are available with an integrated probe and extension cable connected together equaling one part.

The probe may be selected in either English or metric units, as well as, reverse mounting options.

Extension Cable - TM0181

PVTVM's extension cable design results in better system performance and a longer life cycle.

One may select various extension cable lengths based on the probe cable length. The total length of the probe and the extension cable need to be 5m or 9m.

The connector on the extension cable is also an API 670 standard, allowing compatibility with other manufacturers' proximity probe systems.



Driver - TM0182

The TM0182 driver is used for the TM0110 proximity probe systems. The isolation from ground for the driver is a standard feature for all PVTVM's drivers. The total length of cable between the probe and the driver should be 5m or 9m. The distance between the driver and the monitor can be up to 300m (1,000 ft). The three conductor shielded cables from the probe driver are used to connect to a vibration monitor, such as, PVTVM's PT2060 and DM vibration monitor.

Note: Probe Driver is not required when using PVTVM's DTM or Transmitters.

Hazardous Area

The TM0110 proximity probe transducers have hazardous area approvals

ATEX: II 1 G,Ex ia IIC T4 Ga@Ta=-55 $^{\circ}$ C to +115 $^{\circ}$ C

II 2 G,Ex ia IIC T2 Gb@Ta=-55 °C to +232 °C

KEMA07ATEX0110X

EN60079-0:2012,EN60079-11:2012,EN60079-26:2007

IECEx:Ex ia IIC T4 Ga

IECEx DEK 13.0037 X

IEC 60079-0:2011,Ed.6

IEC 60079-11:2011,Ed.6 IEC 60079-26:2006.Ed.2

TR CU: 0Ex ia IIC T4 X

U: UEX IA IIC 14 X

№ TC RU C-US.ΓБ05.В.00477 NANIO CCVE

ГОСТ 30852.0-2002 (МЭК 60079-0:1998) (кроме п. 27)

ГОСТ 30852.10-2002 (МЭК 60079-11:1999)

ГОСТ 30852.1-2002 (МЭК 60079-1:1998)

ГОСТ Р МЭК 60079-0-2011 (пп. 29.1-29.3, 29.11)





System Specifications

Electrical

Power Supply:

Voltage: -23 to -30VDC < 12mA Current:

Linear Range:

4.0mm (160mil) begins at 0.40mm (16mil) from probe surface (AISI4140)

Range is 0.40 - 4.40mm (16 - 173 mil)

Sensitivity:

3.94 mV/um (100mV/mil)

Temperature Sensitivity:

Probe and 5 meters cable, from -30°C to 120°C, typical tolerance is within ±0.4%/°C reference with the middle of the linear range

Linearity (deviation from straight line):

Within ±0.06mm (±2.4 mil) of a straight line, if calibrated as a system. ±0.16mm (±6.5mil) typical including interchangeability errors

Frequency Response (±3db):

0 - 3.0 kHz

Minimum Target Size:

33mm (1.3 inch) in diameter

Environmental

Probe Driver Temperature:

-40°C to +80°C Operation: Storage: -50°C to +100°C

Probe Temperature:

Operation/Storage: -40°C to +120°C

Extension Cable Temperature:

Operation/Storage: -40°C to +120°C

Humidity:

100% non-condensing

Approval:

ATEX: II 1 G, Ex ia IIC T4 Ga@Ta=-40 °C to +80 °C

KEMA06ATEX0217X

CSA: Intrinsically safe;

Class I, Div. 1, Groups A, B, C and D, T4

Class I, Zone 0, Ex ia IIC T4

Non-incentive

Class I, Div. 2, Groups A, B, C and D, T4





PCEC: Ex ia IIC T4 TR CU: 0Ex ia IIC T4 X

№ TC RU C-US.ГБ05.В.00477

NANIO CCVE

Probe and cable approval:

II 1 G, Ex ia IIC T4 Ga@Ta=-55 ℃to +115 ℃, ATEX:

II 2 G, Ex ia IIC T2 Gb@Ta=-55 ℃ to +232℃

KEMA07ATEX0110X

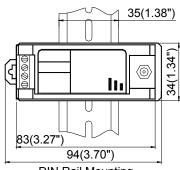
IECEx:Ex ia IIC T4 Ga IECEx DEK 13.0037

CSA: Class I, Div 1, Grps ABCD, ExiaIICT4

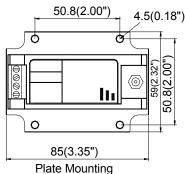
Physical

Driver Height: 75mm (2.95")

Driver Mounting: 35mm DIN rail mount or Plate mount

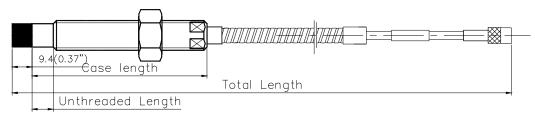


DIN Rail Mounting

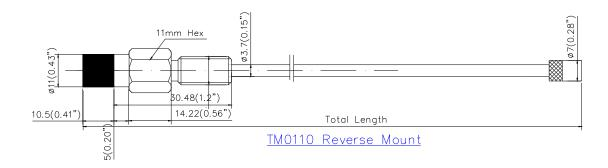




Proximity Transducers, Seismic Sensors and Accessories



11mm Probe TM0110



Standard 11mm TM0110 Probes

(Works with TM0181 cable and TM0182 driver)

TM0110	-XX	-XX	-XX	-XX	-XX

Standard 11mm Probe	Probe Type	Unthreaded Length	Case Length	Total Length	Connector Type
1/2"-20UNF; without armor	-02	Standard: 00 (0.0 in)	Standard: 30 (3.0 in)	05 (0.5m)	00 (none)
		Increment: 05 (0.5 in)	Increment: 05 (0.5 in)	10 (1.0m)	02 (yes)
1/2"-20UNF; with armor	-03	Maximum: Case length - 1.0 in	Minimum: 10 (1.0 in)	50 (5.0m)	
			Maximum: 95 (9.5 in)	90 (9.0m)	
1/2"-20UNF; armor with FEP jacket	-033				
M14×1.5; without armor	-00	Standard: 00 (0 mm)	Standard: 05 (50 mm)		
		Increment: 01 (10 mm)	Increment:01 (10 mm)		
M14×1.5; with armor	-01	Maximum: Case length - 20 mm	Minimum: 02 (20 mm)		
			Maximum:25(250mm)		
M14×1.5; armor with FEP jacket	-013				
Reverse mount M10×1;	-05	05 (5 mm)	30 (30 mm)	05 (0.5m)	02 (yes)
without armor				10 (1.0m)	
Reverse mount 3/8"-24UNF; without armor	-06	02 (0.2 in)	12 (1.2 in)		



7200 Series 11mm TM0110 Probes

(Works with TM0181-24710 cables and TM0182-19049 drivers)

TM0110	-XXXXX	-XX	-XX	-XX	-XX
Standard 11mm Probe	Probe Type	Unthreaded Length	Case Length	Total Length	Connector Type
1/2"-20UNF; without armor	-19048	Standard: 00 (0.0 in)	Standard: 30 (3.0 in)	05 (0.5m)	00 (none)
		Increment: 05 (0.5 in)	Increment: 05 (0.5 in)	10 (1.0m)	02 (yes)
1/2"-20UNF; with armor	-24798	Maximum: Case length-	Minimum: 15 (1.5 in)	50 (5.0m)	
		8.0 in	Maximum: 95 (9.5 in)	90 (9.0m)	
M14×1.5; without armor	-26179	Standard: 00 (0 mm)	Standard: 05 (50 mm)		
		Increment: 01 (10 mm)	Increment: 01 (10 mm)		
M14×1.5; with armor	-26180	Maximum: Case length-	Minimum: 03 (30 mm)		
		210 mm	Maximum: 25 (250 mm)		
Reverse mount 3/8"-24UNF;	-29776			05 (0.5m)	02 (yes)
without armor				10 (1.0m)	
				50 (5.0m)	
				90 (9.0m)	



Extension Cable

Extension Cable for 11mm Probes

(Works with TM0110 probes and TM0182 drivers)

TM0181	-XXXXX	-XXX	-XX
	70000	,,,,,,	7171

Probe Type	Model	Cable Length	Armor
Standard 11mm probe	-	-040 (4.0 m)	-00 (No)
		-045 (4.5 m)	-01 (Yes)
		-080 (8.0 m)	-03(FEP jacket)
7200 series 11mm probe	-24710	-085 (8.5 m)	-00 (No)
			-01 (Yes)

Note: The total length of the probe and cable should be either 5.0 meters or 9.0 meters.





Probe Driver for 11mm Probes

(Works with TM0110 probes and TM0181 cables)

TM0182 -AXX -BXX -CXX

Probe Type	Cable Length	Hazardous Area Certification	Mounting
Standard 11mm probe	-A51 (standard 11mm probe, 5m)	-B00 (no)	-C00 (DIN rail)
	-A91 (standard 11mm probe, 9m)	-B01 (multiple)	-C01 (plate mount)
7200 11mm probe	-A52 (7200 11mm probe, 5m)	7	
	-A92 (7200 11mm probe, 9m)		